UNITED STATES SECURITIES AND EXCHANGE COMMISSION

Washington, DC 20549

FORM 8-K

CURRENT REPORT
Pursuant to Section 13 or 15(d) of
The Securities Exchange Act of 1934

Date of Report (Date of earliest event reported): March 8, 2016

Sucampo Pharmaceuticals, Inc.

(Exact name of registrant as specified in its charter)

Delaware

(State or other jurisdiction of incorporation)

001-33609

(Commission File Number)

30-0520478 (IRS Employer

(IRS Employer Identification No.)

805 King Farm Blvd, Suite 550 Rockville, Maryland 20850

(Address of principal executive offices, including zip code)

(301) 961-3400

(Registrant's telephone number, including area code)

N/A

(Former name or former address, if changed since last report)

Check the appropriate box below if the Form 8-K filing is intended to simultaneously satisfy the filing obligation of the registrant under any of the following provisions:

- [] Written communications pursuant to Rule 425 under the Securities Act (17 CFR 230.425)
- [] Soliciting material pursuant to Rule 14a-12 under the Exchange Act (17 CFR 240.14a-12)
- [] Pre-commencement communications pursuant to Rule 14d-2(b) under the Exchange Act (17 CFR 240.14d-2(b))
- [] Pre-commencement communications pursuant to Rule 13e-4(c) under the Exchange Act (17 CFR 240.13e-4(c))

Item 2.02. Results of Operations and Financial Condition

On March 8, 2016, Sucampo Pharmaceuticals, Inc. ("the Company") announced its consolidated financial results for the fourth quarter and year ended December 21, 2015. The full text of the press release issued in connection with the announcement is furnished as Exhibit 99.1 to this Current Report on Form 8-K.

The information in this Item 2.02 and Exhibit 99.1 to this Form 8-K shall not be deemed "filed" for purposes of Section 18 of the Securities Exchange Act of 1934, as amended (the "Exchange Act"), and is not incorporated by reference into any of the Company's filings under the Securities Act of 1933, as amended, or the Exchange Act, whether made before or after the date hereof, except as shall be expressly set forth by specific reference in any such filing.

Item 7.01 Regulation FD Disclosure.

On March 8, 2016, the Company will host a conference call with investors to discuss the Company's financial and operating results for the fourth quarter and year ended December 31, 2015. The conference call including slides will be made available to the public via conference call and webcast. The slides from the presentation are being furnished as Exhibit 99.2 to this Current Report on Form 8-K.

The information in this Item 7.01 and Exhibit 99.2 to this Form 8-K shall not be deemed "filed" for purposes of Section 18 of the Exchange Act or otherwise subject to the liabilities of that section, nor shall it be deemed incorporated by reference in any filing under the Securities Act or the Exchange Act, except as expressly set forth by specific reference in such a filing.

Item 9.01 Financial Statements and Exhibits.

(d) Exhibits

The following exhibits relating to Item 2.02 and Item 7.01 shall be deemed to be furnished, and not filed:

- 99.1 Press Release issued by the Company on March 8, 2016.
- 99.2 The corporate update presentation slides dated March 8, 2016.

SIGNATURE

Pursuant to the requirements of the Securities Exchange Act of 1934, the Registrant has duly caused this report to be signed on its behalf by the undersigned hereunto duly authorized.

SUCAMPO PHARMACEUTICALS, INC.

Date: March 8, 2016 By: /s/ Andrew P. Smith

By: /s/ Andrew P. Smith
Name: Andrew P. Smith
Title: Chief Financial Officer

Sucampo Reports Continued Strong Performance for Fourth Quarter and Full Year 2015

Results Driven by Continued AMITIZA Growth and R-TECH UENO Acquisition

Company Reiterates 2016 Guidance

Company to Host Conference Call Today at 8:30 a.m. EST

ROCKVILLE, Md., March 08, 2016 (GLOBE NEWSWIRE) -- Sucampo Pharmaceuticals, Inc. (Sucampo) (NASDAQ:SCMP), a global biopharmaceutical company, today reported consolidated financial results for the fourth quarter and full year ended December 31, 2015. Financial results include consolidated operations from R-Tech Ueno as of October 21, 2015.

		% Increase on		% increase on
Summary of Results	Q4-15	Q4-14	FY-15	FY-14
Revenue	\$55.4 M	47%	\$153.2 M	33%
Net Income GAAP	\$10.2 M	9%	\$33.4 M	154%
EPS GAAP - diluted	\$ 0.23	11%	\$ 0.73	152%
EBITDA	\$25.1 M	40%	\$60.5 M	72%
Adjusted Net Income	\$19.1 M	105%	\$43.5 M	143%
Adjusted EPS - diluted	\$ 0.43	108%	\$ 0.95	136%
Adjusted EBITDA	\$27.7 M	46%	\$69.9 M	86%

"Sucampo ended 2015 with incredibly positive momentum, demonstrating exceptional financial results and already generating significant value from the R-Tech Ueno acquisition. I am proud that we achieved all of our goals for the year, driving solid top- and bottom-line growth, focusing on the advancement and diversification of our pipeline, and improving our capital structure," said Peter Greenleaf, Chairman and Chief Executive Officer of Sucampo. "We have made a strong start to 2016, with AMITIZA demonstrating continued growth, streamlined operations from our continued integration with R-Tech Ueno, a recently strengthened balance sheet, and an exciting agreement signed for the exclusive option to license a novel, orphan disease gastrointestinal product. Priorities in 2016 remain executing on additional high-quality acquisitions that will be accretive as well as continuing to diversify our pipeline."

For the three months ended December 31, 2015, Sucampo reported year-over-year growth of 47% to \$55.4 million in total revenue. Revenue for the quarter included an additional \$11.8 million as a result of the R-Tech Ueno acquisition. Excluding this additional revenue, as well as a \$5 million milestone payment earned in the fourth quarter of 2015, an \$8 million milestone payment earned in the fourth quarter of 2014, and the effect of co-promotion revenue ceasing in 2014, base revenue grew by 36%. Product sales revenue increased to \$29.6 million, representing 285% year-over-year growth, and product royalty revenue grew 23% year-over-year to \$22.9 million.

Sucampo reported adjusted net income of \$19.1 million, or \$0.43 per diluted share, during the fourth quarter of 2015, compared to adjusted net income of \$9.3 million and diluted EPS of \$0.21 in the same period in 2014, an increase of 105%. On a GAAP basis, Sucampo reported net income of \$10.2 million and diluted EPS of \$0.23 during the fourth quarter of 2015, compared to net income of \$9.3 million and diluted EPS of \$0.21 in the same period in 2014, an increase of 9%.

For the full year 2015, Sucampo reported year-over-year growth of 33% to \$153.2 million in total revenue, including one time milestone payments and the effect of co-promotion efforts ceasing in 2014. Excluding revenue from the R-Tech Ueno acquisition, total revenue grew 23%.

For the full year 2015, Sucampo reported adjusted net income of \$43.5 million and adjusted diluted EPS of \$0.95, compared to adjusted net income of \$17.9 million and adjusted diluted EPS of \$0.40 in the full year 2014, an increase of 143%. On a GAAP basis, Sucampo reported net income of \$33.4 million and diluted EPS of \$0.73 during the full year 2015, compared to net income of \$13.1 million and diluted EPS of \$0.29 in the same period in 2014, an increase of 154%.

Fourth Quarter 2015 Operational Review

AMITIZA

United States

• AMITIZA total prescriptions were 390,228 in the fourth quarter of 2015, an increase of 10% compared to the fourth quarter of 2014. Net sales of AMITIZA, reported by Takeda Pharmaceuticals U.S.A., Inc. (Takeda) for royalty calculation purposes, increased 13% to \$102.3 million for the fourth quarter of 2015, compared to \$91.1 million in the same period of 2014. Royalty revenue was \$22.9 million compared to \$18.6 million for the fourth quarter of 2014, an increase of 23%. Also included in fourth quarter revenue are Takeda AMITIZA sales from R-Tech Ueno of \$10.4 million. For the full year 2015, AMITIZA total prescriptions were 1,475,634, an increase of 10% compared to the full year of 2014. Net sales of AMITIZA reported by Takeda for royalty calculation purposes, increased 15% to \$380.4 million for the full year of 2015, compared to \$331.6 million in the same period of 2014. Royalty revenue for the full year 2015 was \$74.1 million compared to \$62.8 million for full year 2014, an increase of 18%.

• In Japan, Sucampo's revenue from sales of AMITIZA to Mylan N.V. increased 74% to \$12.9 million for the fourth quarter of 2015, compared to \$7.4 million in the same period of 2014. For the full year, revenue from sales of AMITIZA to Mylan N.V. increased 64% to \$48.9 million, compared to \$29.9 million in 2014. Sucampo earned a \$5.0 million milestone payment from Mylan pursuant to the existing license, commercialization and supply agreement in the fourth quarter of 2015. The milestone payment was triggered by the first occurrence of annual net sales of lubiprostone for chronic constipation (CC) in Japan exceeding JPY 10.0 billion. Full year 2014 included a \$2.5 million milestone payment from Mylan in the third quarter (then Abbott Japan Co., Ltd.)

Corporate

- In December 2015, Sucampo completed its acquisition of R-Tech Ueno for 32.8 billion Japanese Yen (JPY), or approximately \$275 million. Through the acquisition, Sucampo secured a larger portion of the global economics of AMITIZA, greater control over the manufacturing and supply chain for the product, and acquired new product candidates, including two vascular adhesion protein inhibitors.
- In October 2015, Sucampo closed a \$250.0 million credit facility in connection with the financing of its acquisition of R-Tech Ueno. The loans under the credit facility were fully allocated to institutional investors. The loans under the credit facility bear interest at a LIBOR (subject to a 1% floor) plus 7.25% or base rate (subject to a 2% floor) plus 6.25% and have a final maturity date of October 16, 2021.
- In October 2015, Timothy P. Walbert joined Sucampo's Board of Directors. Mr. Walbert currently serves as Chairman, President and Chief Executive Officer of Horizon Pharma plc.
- In January 2016, Sucampo completed an option and collaboration agreement under which Cancer Prevention Pharmaceuticals, Inc. (CPP) has granted Sucampo the sole option to acquire an exclusive license to commercialize the combination product CPP-1X/sulindac in North America. This product is currently in a phase 3 clinical trial for the treatment of familial adenomatous polyposis (FAP), which has been designated as an orphan indication in the United States and Europe. Enrollment in the study is expected to be complete in the first half of 2016 and the trial is expected to conclude in 2018, with potential for approval as early as 2019.
- In January 2016, Peter Greenleaf, Sucampo's Chief Executive Officer, was appointed Chairman of the Board of Directors. Concurrently, John Johnson was appointed the lead independent director.

Fourth Quarter and Full Year 2015 Financial Review

- Adjusted net income was \$19.1 million, or \$0.43 per diluted share, during the fourth quarter of 2015, compared to adjusted net income of \$9.3 million and diluted EPS of \$0.21 in the same period in 2014, an increase of 105%. On a GAAP basis, Sucampo reported net income of \$10.2 million and diluted EPS of \$0.23 during the fourth quarter of 2015, compared to net income of \$9.3 million and diluted EPS of \$0.21 in the same period in 2014, an increase of 9%.
- For the full year 2015, Sucampo reported adjusted net income of \$43.5 million and adjusted diluted EPS of \$0.95, compared to adjusted net income of \$17.9 million and adjusted diluted EPS of \$0.40 in the full year 2014, an increase of 143%. On a GAAP basis, Sucampo reported net income of \$33.4 million and diluted EPS of \$0.73 during the full year 2015, compared to net income of \$13.1 million and diluted EPS of \$0.29 in the same period in 2014, an increase of 154%.
- Adjusted EBITDA, defined as net income before interest, taxes, depreciation, amortization, stock-based compensation expense, restructuring and intangible impairment, was \$27.7 million for the fourth quarter of 2015 compared to \$18.9 million in the same period in 2014, an increase of 46%. For the full year of 2015, adjusted EBITDA was \$69.9 million compared to \$37.5 million in 2014, an increase of 86%.
- Total revenues were \$55.4 million for the fourth quarter of 2015 compared to \$37.8 million in the same period in 2014, an increase of \$17.6 million or 47%. The increase was primarily due to the \$11.8 million inclusion of R-Tech Ueno results, a milestone payment received from Mylan and higher AMITIZA sales in the US and Japan, offset by an upfront payment received during Q2 2014 under the Global Takeda agreement. For the full year 2015, total revenues were \$153.2 million compared to \$115.5 million for the full year 2014, an increase of \$37.7 million or 33%.
- Costs of goods sold were \$18.1 million for the fourth quarter of 2015 compared to \$4.1 million for the same period in 2014, an increase of \$14.0 million or 340%. The increase was primarily due to the inclusion of R-Tech Ueno results, which included the step up of inventory and intangible asset amortization of \$9.4 million, coupled with an increase in product sales. Excluding the step up of inventory and intangible asset amortization of \$9.4 million, cost of goods sold was \$8.7 million. For the full year 2015, cost of goods sold was \$36.7 million compared to \$16.3 million for the full year 2014, an increase of \$20.4 million. The increase was primarily due to the inclusion of R-Tech Ueno results, which included the step up of inventory and intangible asset amortization of \$9.4 million, coupled with an increase in product sales. Excluding the step up of inventory and intangible asset amortization of \$9.4 million, cost of goods sold was \$27.3 million, an increase of 67%.
- Gross Margin, calculated as product sales revenue, less cost of goods sold, as a percentage of product sales revenue, was 39% for the fourth quarter of 2015 compared to 47% for the same period in 2014, a decrease of 8%. The decrease was primarily due to the step up of inventory and intangible asset amortization, offset by the Mylan sales milestone. Excluding the step up of inventory and intangible asset amortization and the Japan Mylan milestone, gross margin was 54%, an increase of 7%. For the full year 2015, gross margin was 45% compared to 51% for the full year 2014, a decrease of 6%. The decrease was primarily due to the inclusion of R Tech Ueno, which included the step up of inventory and intangible asset amortization, offset by the Mylan sales milestone.

Excluding the step up of inventory and intangible asset amortization and the Japan Mylan milestone, gross margin was 51%, an increase of 7%.

- Research and development expenses were \$11.3 million for the fourth quarter of 2015 compared to \$5.9 million for the same period of 2014, an increase of \$5.4 million or 93%. The increase quarter over quarter was primarily due to the inclusion of R-Tech Ueno in Q4, coupled with ongoing development efforts related to lubiprostone for prediatric functional constipation, oral mucositis and non-erosive reflux disease / symptomatic gastroesophageal reflux disease (NERD / sGERD). For the full year 2015, research and development expenses were \$33.6 million compared to \$20.6 million for the full year 2014, an increase of \$13.1 million or 64%. The increase year over year, was primarily due to the inclusion of R-Tech Ueno in Q4, coupled with ongoing development efforts related to Lubiprostone for Prediatric Functional Constipation, oral mucositis and NERD / sGERD.
- General and administrative expenses were \$13.2 million for the fourth quarter of 2015 compared to \$7.7 million for the same period of 2014, an increase of \$5.5 million or 72%. The increase was primarily due to R-Tech Ueno acquisition costs. For the full year 2015, general and administrative expenses were \$35.5 million compared to \$31.2 million for the full year 2014, an increase of \$4.3 million or 14%. The fluctuation year over year is primarily due to the acquisition of R-Tech Ueno in Q4 and the inclusion of the underlying acquisition costs.
- Selling and marketing expenses were \$1.2 million for the fourth quarter of 2015 compared to \$3.1 million for the same period of 2014, a decrease of \$1.9 million or 60%. The decrease was primarily due to the reduction in our direct commercial operations in the U.S. and Europe in the fourth quarter of 2014. For the full year 2015, selling and marketing expenses were \$2.8 million compared to \$14.5 million for the full year 2014, a decrease of \$11.7 million or 80%.
- The effective tax rate for the fourth quarter of 2015 was a negative 7%, compared to 48% in the same period of 2014. The reduction in the tax rate is due to the timing of the allowable deduction for intangible impairment expense, the timing and recognition of uncertain tax positions, together with the effect on the treatment of non-U.S. income following the reduction in holdings of Sucampo's founding stockholders below 50% of Sucampo's outstanding shares, which occurred in the first quarter of 2015, offset by the timing and deductibility of transaction related costs. The effective tax rate for the full year 2015 was 24%, compared to 52% for the full year 2014. The reduction in the full year tax rate is driven by the same factors that impacted the Q4 tax rate.

Certain prior year Non GAAP amounts have been reclassified for consistency with the current period adjusted presentation. These reclassifications had no effect on the reported results of operations. A reconciliation of adjusted Net Income to GAAP Net Income and adjusted EBITDA to income from operations, the most directly comparable GAAP financial measure, is included in the tables below.

RECONCILIATION OF GAAP NET LOSS TO NON-GAAP NET INCOME (in thousands, except per share amounts)

	Three Months Ended	Three Months Ended	For the Year Ended December 31,	For the Year Ended December 31,
	December 31, 2015	December 31, 2014	2015	2014
Adjusted Non-GAAP Net Income:				
GAAP Net Income	10,151	9,283	33,371	13,128
Non-GAAP Adjustments:				
Intangible Asset Impairment	-	-	-	5,631
Amortization of Acquired Intangibles	3,732	-	3,732	-
Amortization Inventory Step Up Adjustment	5,645	-	5,645	-
Restructuring Costs	958	-	958	-
Acqusition Related Expenses	3,914		5,135	
Amortization of Debt Financing Costs	870	-	870	-
Acceleration of Deferred Revenue	(4,079)	-	(4,079)	-
Tax Effect of Adjustments	(2,119)	-	(2,119)	(829)
Total Non-GAAP Adjustments	8,921	=	10,142	4,802
Adjusted Non-GAAP Net Income	19,072	9,283	43,513	17,930
Weighted Average Shares - Basic				
Adjusted Non-GAAP Net Income Per Share -				
Basic	42,885	43,921	44,150	43,691
GAAP Net Income per Share - Basic	0.24	0.21	0.76	0.30
Non-GAAP Adjustments	0.21	-	0.23	0.11
Adjusted Non-GAAP Net Income per Share - Basic	0.44	0.21	0.99	0.41

Adjusted Non-GAAP Net Income Per Share - Diluted	44,338	44,917	45,680	44,506
GAAP Net Income per Share - Diluted	0.23	0.21	0.73	0.29
Non-GAAP Adjustments	0.20	0.00	0.22	0.11
Adjusted Non-GAAP Net Income per Share - Diluted	0.43	0.21	0.95	0.40

RECONCILIATION OF INCOME FROM OPERATIONS TO ADJUSTED EBITDA

(in thousands, except per share amounts)

	Three Months Ended	Three Months Ended	For the Year Ended	For the Year Ended
	December 31, 2015	December 31, 2014	December 31, 2015	December 31, 2014
GAAP Net Income	10,151	9,283	33,371	13,128
Adjustments:				
Taxes	(684)	8,306	10,304	14,005
Interest expense	6,070	279	6,854	1,348
Depreciation	221	111	623	1,090
Intangible Asset Impairment	-	-	-	5,631
Amortization of Acquired Intangibles	3,732	-	3,732	-
Amortization Inventory Step Up Adjustment	5,645	-	5,645	-
EBITDA	25,135	17,979	60,530	35,202
Non-GAAP Adjustments:				
Share Based Compensation Expense	1,742	908	7,349	2,287
Restructuring Costs	958	-	958	-
Acqusition Related Expenses	3,914	-	5,135	-
Acceleration of Deferred Revenue	(4,079)	-	(4,079)	-
Total Non-GAAP Adjustments	2,534	908	9,363	2,287
Adjusted EBITDA	27,669	18,887	69,892	37,489

RECONCILIATION OF GAAP GROSS MARGIN TO NON-GAAP GROSS MARGIN

	Three Months Ended December 31, 2015	%	Three Months Ended December 31, 2014	%	For the Year Ended December 31, 2015	%	For the Year Ended December 31, 2014	%
Gross Margin						- / -		
Product Sales	29,598	100%	7,680	100%	66,276	100%	33,252	100%
COGS	(18,075)	-61%	(4,106)	-53%	(36,731)	-55%	(16,269)	-49%
GAAP Gross Margin	11,523	39%	3,574	47%	29,545	45%	16,983	51%
Non-GAAP Adjustments:								
Amortization of Acquired								
Intangibles	3,732	13%	-	0%	3,732	6%	-	0%
Amortization Inventory Step Up	5,645	19%	-	0%	5,645	9%	-	0%
Mylan Milestone Payments	(5,000)	-17%	-	0%	(5,000)	-8%	(2,500)	-8%
Adjusted Non-GAAP Gross Margin	15,900	54%	3,574	47%	33,922	51%	14,483	44%

Cash, Cash Equivalents, Restricted Cash and Marketable Securities

At December 31, 2015, cash, cash equivalents, restricted cash and investments were \$163.5 million compared to \$110.0 million at December 31, 2014. At December 31, 2015 and December 31, 2014, notes payable were \$252.4 million and \$25.8 million, respectively, including current portions of \$39.1 million and \$8.2 million, respectively. The increase in notes payable is primarily due to the \$250.0 million credit facility closed during the fourth quarter of 2015. Sucampo's net debt position at December 31, 2015 is approximately \$104.1 million.

Guidance

Sucampo today reiterated its earnings guidance for the full year ending December 31, 2016. Sucampo expects total revenue of \$195.0 million to \$205.0 million, adjusted net income of \$45.0 million to \$50.0 million, adjusted EPS of \$0.97 to \$1.07, and adjusted EBITDA of

\$100.0 million to \$105.0 million. Adjusted net income guidance excludes amortization of acquired intangibles of approximately \$17.6 million and amortization of the remaining inventory step-up costs of approximately \$8.9 million.

Non-GAAP Financial Measures

This press release contains non-GAAP earnings as listed in the first table above, which is GAAP net income before interest, tax, depreciation, amortization, stock option expense and intangible impairment. Sucampo believes that this non-GAAP measure of financial results provides useful information to management and investors relating to its results of operations. Sucampo's management uses this non-GAAP measure to compare Sucampo's performance to that of prior periods for trend analyses, and for budgeting and planning purposes. Sucampo believes that the use of non-GAAP financial measures provides an additional tool for investors to use in evaluating ongoing operating results and trends and in comparing the Sucampo's financial measures with other companies in its industry, many of which present similar non-GAAP financial measures to investors, and that it allows for greater transparency with respect to key metrics used by management in its financial and operational decision-making.

Management of the company does not consider non-GAAP measures in isolation or as an alternative to financial measures determined in accordance with GAAP. The principal limitation of non-GAAP financial measures is that they exclude significant expenses that are required by GAAP to be recorded in the Sucampo's financial statements. In order to compensate for these limitations, management presents non-GAAP financial measures together with GAAP results. Non-GAAP measures should be considered in addition to results and guidance prepared in accordance with GAAP, but should not be considered a substitute for, or superior to, GAAP results. Reconciliation tables of the most comparable GAAP financial measure to the non-GAAP financial measure used in this press release are included with the financial tables at the end of this release. Sucampo urges investors to review the reconciliation and not to rely on any single financial measure to evaluate the Sucampo's business. In addition, other companies, including companies in our industry, may calculate similarly named non-GAAP measures differently than we do, which limits their usefulness in comparing our financial results with theirs.

Company to Host Conference Call Today

Sucampo will host a conference call and webcast today at 8:30 am EST. To participate on the live call, please dial 866-383-8009 (domestic) or 617-597-5342 (international) and use passcode 10562705, five to ten minutes ahead of the start of the call. A replay of the call will be available within a few hours after the call ends. Investors may listen to the replay by dialing 888-286-8010 (domestic) or 617-801-6888 (international), passcode 24339412. Investors interested in accessing the live audio webcast of the teleconference may do so at http://www.sucampo.com/investors/events-presentations/ and should log on before the teleconference begins in order to download any software required. The archive of the teleconference will remain available for 30 days.

About AMITIZA® (lubiprostone)

AMITIZA (lubiprostone) is a chloride channel activator that acts locally in the small intestine. By increasing intestinal fluid secretion, lubiprostone increases motility in the intestine, thereby facilitating the passage of stool and alleviating symptoms associated with CIC. Lubiprostone, via activation of apical CIC-2 channels in intestinal epithelial cells, bypasses the antisecretory action of opiates that results from suppression of secretomotor neuron excitability. Activation of CIC-2 by lubiprostone has also been shown to stimulate recovery of mucosal barrier function and reduce intestinal permeability via the restoration of tight junction protein complexes in ex vivo studies of ischemic porcine intestine.

AMITIZA (24 mcg twice daily) is indicated in the U.S. for the treatment of adults with CIC and opioid-induced constipation (OIC) with chronic, non-cancer pain. AMITIZA (8 mcg twice daily) is also approved in the U.S. for irritable bowel syndrome with constipation (IBS-C) in women 18 years of age and older. In Japan, AMITIZA (24 mcg twice daily) is indicated for the treatment of chronic constipation (excluding constipation caused by organic diseases). In Canada, AMITIZA (24 mcg twice daily) is indicated for the treatment of CIC in adults. In the U.K., AMITIZA (24 mcg twice daily) is indicated for the treatment of CIC and associated symptoms in adults, when response to diet and other non-pharmacological measures (e.g. educational measures, physical activity) are inappropriate. In Switzerland, AMITIZA (24 mcg twice daily) is indicated for the treatment of CIC in adults and for the treatment of OIC and associated signs and symptoms such as stool consistency, straining, constipation severity, abdominal discomfort, and abdominal bloating in adults with chronic, non-cancer pain. The efficacy of AMITIZA for the treatment of OIC in patients taking opioids of the diphenylheptane class, such as methadone, has not been established.

About RESCULA®

Unoprostone isopropyl 0.12% (trade named RESCULA) first received marketing authorization in 1994 in Japan for the treatment of glaucoma and ocular hypertension. RESCULA is marketed in Japan by Santen Pharmaceutical Co., Ltd. (Santen). We acquired RESCULA as part of the acquisition of R-Tech Ueno in 2015.

About Sucampo Pharmaceuticals, Inc.

Sucampo Pharmaceuticals, Inc. is focused on the development and commercialization of medicines that meet major unmet medical needs of patients worldwide. Sucampo has two marketed products – AMITIZA, its lead product, and RESCULA – and a pipeline of product candidates in clinical development. A global company, Sucampo is headquartered in Rockville, Maryland, and has operations in Japan, Switzerland and the U.K. For more information, please visit www.sucampo.com.

The Sucampo logo and the tagline, The Science of Innovation, are registered trademarks of Sucampo AG. AMITIZA is a registered trademark of Sucampo AG.

Follow us on Twitter (@Sucampo_Pharma). Follow us on LinkedIn (Sucampo Pharmaceuticals).

Twitter LinkedIn

Sucampo Forward-Looking Statement

This press release contains "forward-looking statements" as that term is defined in the Private Securities Litigation Reform Act of 1995. These statements are based on management's current expectations and involve risks and uncertainties, which may cause results to differ materially from those set forth in the statements. The forward-looking statements may include statements regarding financial results for the full years ending December 31, 2015 and 2016, as well as statements about potential future revenue growth, statements regarding the acquisition of R-Tech Ueno and the integration of its business and operations with that of Sucampo, and statements regarding product development, and other statements that are not historical facts. The following factors, among others, could cause actual results to differ from those set forth in the forward-looking statements: the impact of pharmaceutical industry regulation and health care legislation; the ability of Sucampo to continue to develop the market for AMITIZA; the ability of Sucampo to develop, commercialize or license existing pipeline products or compounds or license or acquire non-prostone products or drug candidates; Sucampo's ability to accurately predict future market conditions; dependence on the effectiveness of Sucampo's patents and other protections for innovative products; the risk of new and changing regulation and health policies in the U.S. and internationally; the effects of competitive products on Sucampo's products; risks relating to Sucampo's financing for the R-Tech Ueno acquisition, including the restrictive covenants undertaken by Sucampo as part of the financing; Sucampo's ability to successfully integrate R-Tech Ueno Ueno's operations; and the exposure to litigation and/or regulatory actions.

No forward-looking statement can be guaranteed and actual results may differ materially from those projected. Sucampo undertakes no obligation to publicly update any forward-looking statement, whether as a result of new information, future events, or otherwise. Forward-looking statements in this press release should be evaluated together with the many uncertainties that affect Sucampo's business, particularly those mentioned in the risk factors and cautionary statements in Sucampo's most recent Form 10-K as filed with the Securities and Exchange Commission on March 9, 2015 as well as its filings with the Securities and Exchange Commission on Forms 8-K and 10-Q since the filing of the Form 10-K, all of which Sucampo incorporates by reference.

Three Months Ended December 31, Year Ended December 31,

Sucampo Pharmaceuticals, Inc.

Consolidated Statements of Operations and Comprehensive Income (unaudited)

(in thousands, except per share data)

	11110		ucu L	, ccciniber 51,	10	ai Liiaca	DCC	
		2015		2014		2015		2014
Revenues:								
Product royalty revenue	\$	22,929	\$	18,575	\$	74,138	\$	62,775
Product sales revenue		29,598		7,680		66,276		33,252
Research and development revenue		2,731		1,965		10,199		7,246
Contract and collaboration revenue		110		8,198		2,567		8,817
Co-promotion revenue		-		1,339		-		3,360
Total revenues		55,368		37,757		153,180		115,450
Costs and expenses:								
Costs of goods sold		18,075		4,106		36,731		16,269
Intangible assets impairment		-		-		-		5,631
Research and development		11,346		5,882		33,631		20,566
General and administrative		13,154		7,659		35,517		31,230
Selling and marketing		1,225		3,062		2,842		14,523
Total costs and expenses		43,800		20,709		108,721		88,219
Income from operations		11,568		17,048		44,459		27,231
Non-operating income (expense):								
Interest income		26		66		181		172
Interest expense		(6,070)		(344)		(6,854)		(1,520)
Other income, net		3,942		1,107		5,889		1,250
Total non-operating income (expense), net		(2,102)		829		(784)		(98)
Income before income taxes		9,466		17,877		43,675		27,133
Income tax provision		685		(8,594)		(10,304)		(14,005)
Net income	\$	10,151	\$	9,283	\$	33,371	\$	13,128
Net income per share:								
Basic	\$	0.24	\$	0.21	\$	0.76	\$	0.30
Diluted	\$	0.23	\$	0.21	\$	0.73	\$	0.29
Weighted average common shares outstanding:								
Basic		42,885		43,921		44,150		43,691
Diluted		44,338		44,917		45,680		44,506

Sucampo Pharmaceuticals, Inc.

Consolidated Balance Sheets (unaudited)

(in thousands, except share and per share data)

(in thousands, except share and per share data)		
	Decen	ıber 31,
	2015	2014
ASSETS:		
Current assets:		
Cash and cash equivalents	\$108,284	\$ 71,622
Investments, current	-	22,393
Product royalties receivable	22,792	18,576
Accounts receivable, net	22,759	5,338
Deferred charge, current	295	295
Restricted cash, current	55,218	213
Inventories, net	33,121	-
Prepaid expenses and other current assets	8,891	3,411
Total current assets	251,360	121,848
Investments, non-current	_	13,540
Property and equipment, net	6,393	763
Troperty and equipment, net	0,555	, 05
Manufacturing know-how	130,315	-
Goodwill	60,937	-
In-process research & development	6,171	-
Deferred tax assets, non-current	-	1,047
Deferred charge, non-current	1,400	1,695
Restricted cash, non-current Other assets	605	2,224 457
Other assets		43/
Total assets	\$457,181	\$141,574
LIABILITIES AND STOCKHOLDERS' EQUITY:		
Current liabilities:		
Accounts payable	\$ 11,213	\$ 4,143
Accrued expenses	10,886	8,467
Deferred revenue, current	676	2,051
Collaboration obligation	5,623	6,000
Income tax payable	6,507	1,291
Notes payable, current	39,083	8,240
Other current liabilities	14,139	3,618
Total current liabilities	88,127	33,810
Notes payable, non-current	213,277	17,578
Deferred revenue, non-current	1,088	5,118
Deferred tax liability net, non-current	52,497	820
Other liabilities	15,743	1,936
Total liabilities	370,732	59,262
Stockholders' equity: Preferred stock, \$0.01 par value; 5,000,000 shares authorized at December 31, 2015 and 2014; no shares issued and outstanding at December 31, 2015 and 2014, respectively	-	-
Class A common stock, \$0.01 par value; 270,000,000 shares authorized at December 31, 2015 and 2014; 45,509,150 and 44,602,988 shares issued and outstanding at December 31, 2015 and 2014, respectively	0 455	446
Class B common stock, \$0.01 par value; 75,000,000 shares authorized at December 31, 2015 and 2014; no shares		
issued and outstanding at December 31, 2015 and 2014, respectively	-	-
Additional paid-in capital	99,212	83,646
Accumulated other comprehensive income	13,412	14,265

Treasury stock, at cost; 3,009,942 and 524,792 shares at December 31, 2015 and 2014, respectively) (46,269	(2,313)
Retained earnings (Accumulated deficit) Total stockholders' equity	19,639 86,449	(13,732) 82,312
Total liabilities and stockholders' equity	\$457,181	\$141,574

Contact:
Sucampo Pharmaceuticals, Inc.
Silvia Taylor
Senior Vice President, Investor Relations and Corporate Affairs
1-240-223-3718
staylor@sucampo.com



Fourth Quarter and Full Year 2015 Corporate Update and Financial Results

March 8, 2015

Introductions and Forward-Looking Statements

Silvia Taylor, SVP Investor Relations and Corporate

Affairs

2



Introductions and Forward-Looking Statements	Silvia Taylor
Corporate Update	Peter Greenleaf
Pipeline Update	Peter Kiener, D. Phil
Financial Update	Andrew Smith
Closing Remarks	Peter Greenleaf

Forward Looking Statement



This presentation contains "forward-looking statements" as that term is defined in the Private Securities Litigation Reform Act of 1995. These statements are based on management's current expectations and involve risks and uncertainties, which may cause results to differ materially from those set forth in the statements. The forward-looking statements may include statements regarding financial results for the full years ending December 31, 2015 and 2016, as well as statements about potential future revenue growth, statements regarding the acquisition of R-Tech Ueno and the integration of its business and operations with that of Sucampo, and statements regarding product development, and other statements that are not historical facts. The following factors, among others, could cause actual results to differ from those set forth in the forward-looking statements: the impact of pharmaceutical industry regulation and health care legislation; the ability of Sucampo to continue to develop the market for AMITIZA; the ability of Sucampo to develop, commercialize or license existing pipeline products or compounds or license or acquire non-prostone products or drug candidates; Sucampo's ability to accurately predict future market conditions; dependence on the effectiveness of Sucampo's patents and other protections for innovative products; the risk of new and changing regulation and health policies in the U.S. and internationally; the effects of competitive products on Sucampo's products; risks relating to Sucampo's financing for the R-Tech Ueno acquisition, including the restrictive covenants undertaken by Sucampo as part of the financing; Sucampo's ability to successfully integrate R-Tech Ueno Ueno's operations; and the exposure to litigation and/or regulatory actions.

No forward-looking statement can be guaranteed and actual results may differ materially from those projected. Sucampo undertakes no obligation to publicly update any forward-looking statement, whether as a result of new information, future events, or otherwise. Forward-looking statements in this presentation should be evaluated together with the many uncertainties that affect Sucampo's business, particularly those mentioned in the risk factors and cautionary statements in Sucampo's most recent Form 10-K as filed with the Securities and Exchange Commission on March 9, 2015 as well as its filings with the Securities and Exchange Commission on Forms 8-K and 10-Q since the filing of the Form 10-K, all of which Sucampo incorporates by reference.

Q4 and FY15 Corporate Update

Peter Greenleaf, Chairman and CEO

5

Q4 and FY 15: Exceptional Results



- 1. Delivered strong financials
- 2. Progressed and diversified our pipeline
- 3. Continue to transform and grow company through externalization

Strong Financial Results



REVENUE

- Q4 overall revenue grew 47% to \$55M
- FY overall revenue grew 33% to \$153M
- · Driven by continued strong performance of AMITIZA and inclusion of RTU results

Excluding RTU related revenue, one-time milestone payment, co-promotion:

- Q4 revenue grew 36%
- FY grew 31%

EARNINGS

- Adjusted EPS Q4 grew 108% to \$0.43
- Adjusted EPS FY grew 136% to \$0.95

U.S. AMITIZA Performance



- Takeda AMITIZA net sales for royalty calc. purposes
 - Q4 grew 13% YoY to \$102M
 - FY grew 15% to \$380M
- AMITIZA prescriptions
 - Q4: ~390,000 TRx, increased 10% YoY
 - 9% AMITIZA script growth outpacing 7.5% brand, generic market growth
- 9+ years of real-world experience, 10 million prescriptions filled
- Takeda launched \$0 copay card

Japan AMITIZA Performance



- · Sucampo revenue
 - Q4 grew 74% to \$13M
 - FY grew 64% to \$49M
 - Includes one-time \$5.0M milestone payment in Q4 triggered by Mylan's annual net sales of AMITIZA exceeding ¥10B
- · Volume-driven growth
- Retain current price for another 12-24 months
- Mylan remains focused on:
 - Sales efforts to high-volume/high-decile physicians
 - Driving switches from non-Rx options to brand

AMITIZA Rest of World



- Continued focus on expanding into new/emerging markets
- · Product continues strong growth and performance in U.S. and Japan
- Project mid-to-high- single digit prescription growth

Reaffirming 2016 Guidance



Total revenue: \$195.0 million to \$205.0 million

Adjusted net income: \$45.0 million to \$50.0 million

Adjusted EPS: \$0.97 to \$1.07

Adjusted EBITDA: \$100.0 million to \$105.0 million

 Guidance excludes amortization of acquired intangibles of approximately \$17.6 million and amortization of the remaining inventory step-up costs of approximately \$8.9 million.

Pipeline Progress: Upcoming Milestones



Product	Event	Expected Timing
Cobiprostone	Top-line data from Phase 2 NERD/sGERD	
VAP-1 (RTU-1096)	Top-line data from Phase 1 MAD trial	1H16
AMITIZA (lubiprostone)	Initiation of Phase 3 pivotal alternate formulation in adults	
AMITIZA (lubiprostone)	Top-line data from Phase 3 pivotal PFC (6–17 years)	
AMITIZA (lubiprostone)	Top-line data from Phase 3 open-label PFC (6-17 years)	2H16
AMITIZA (lubiprostone)	File NDA for PFC (6-17 years)	
CPP-1X/sulindac combination product	Phase 3 futility analysis	
AMITIZA (lubiprostone)	Top-line data from Phase 3 pivotal alternate formulation in adults	
Cobiprostone	Top-line data from Phase 2 OM	1H17
AMITIZA (lubiprostone)	Initiation of Phase 3 pivotal PFC (6 months-6 years)	

Acquired Innovative Product Candidates



- · Pipeline Diversification
 - CPP Exclusive Option
 - · Exclusive option for Phase 3 program in familial adenomatous polyposis (FAP)
 - Orphan/rare disease space
 - Harnesses expertise in gastroenterology
 - Two VAP-1 inhibitor programs from RTU's pipeline
 - · Potential to be best-in-class in several therapeutic areas

Pipeline Update

Peter Kiener, D.Phil, CSO

14

Product Pipeline Overview



15

Program	Target	First Indication	Development Stage	NDA / MAA Filing	Approval
GI/Metabolic/ Inflammation					
AMITIZA	CIC2	Pediatric functional constipation	P3	2016	2017
Lubiprostone Microparticle Formulation	CIC2	Pediatric functional constipation (1); adult CIC (2)	P3	2018 (1); 2017 (2)	2019 (1); 2018 (2)
CPP-1X/sulindac combination product	Poly-amines	Familial Adenomatous Polyposis	P3	2018	2019
Cobiprostone	CIC2	NERD/sGERD	P2	2019	2020
RTU-1096	Vap-1 inhibitor	NASH	P1		
Ophthalmology					
RTU-1096	Vap-1 inhibitor	Diabetic Retinopathy; diabetic macular edema	P1 Preclinical		
Oncology					
Cobiprostone	CIC2	Oral Mucositis	P2	2019	2020
RTU-1096	Vap-1 inhibitor	Immuno-oncology	P1		
Other					
RTU-009	Vap-1 inhibitor	Acute cerebral infarction	Preclinical		

mpo Program RTU Program Option

Lifecycle Management Programs for AMITIZA



- Pediatric Functional Constipation (6-17 years)
 - Uses current formulation
 - Data expected 2H16
 - Plan to file NDA 2H16
- Alternate Formulation
 - Initiate P3 study in adult patients with CIC 2H16
 - Expect data 1H17
- Pediatric Functional Constipation (6 months-6 years)
 - Will use alternate formulation
 - Initiate single pivotal trial 1H17
 - · Roll over open-label study

AMITIZA Expansion Into New Markets



- Clinical trial applications have been filed, approved in Russia, Mexico and South Korea in CIC
 - Initiations of Phase 3 studies in 1H16
 - First patient dosed in Russia

Cobiprostone



NERD/sGERD

- P2 study completed enrollment
- Top-line data expected 1H16

Oral Mucositis

- P2 study ongoing
- Top-line data expected 1H17
- Granted Fast Track Designation by FDA

VAP-1 Inhibitor Programs



VAP-1 inhibitors

 Potential indications including NASH, COPD, diabetic macular edema and diabetic retinopathy, and modulation of tumor-specific immune responses

- RTU-1096

- · Top-line results expected from Phase 1 MAD 1H16
- · Next step: generate additional preclinical data

RTU-009

- · Next step: complete IND-enabling studies
- · Initiate clinical trials 1H17

CPP-1X/sulindac Combo: Exclusive Option for Phase 3 Asset in FAP



- Significant opportunity
 - Phase 3 asset
 - Orphan indication for familial adenomatous polyposis (FAP)
- Clinical development
 - Phase 3 ongoing
 - Enrollment expected to complete 1H16
 - Phase 3 futility analysis 2H16
 - Trial expected to conclude 2018
 - Potential approval 2019

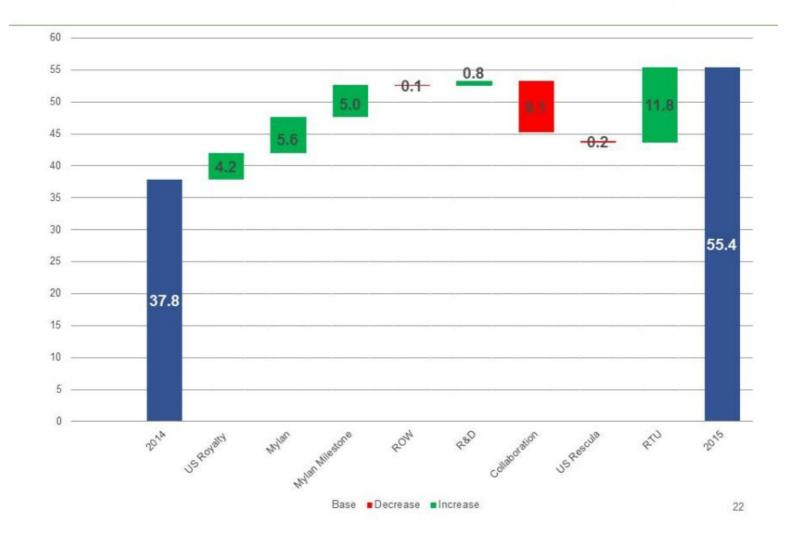
Financial Update

Andrew Smith, CFO

21

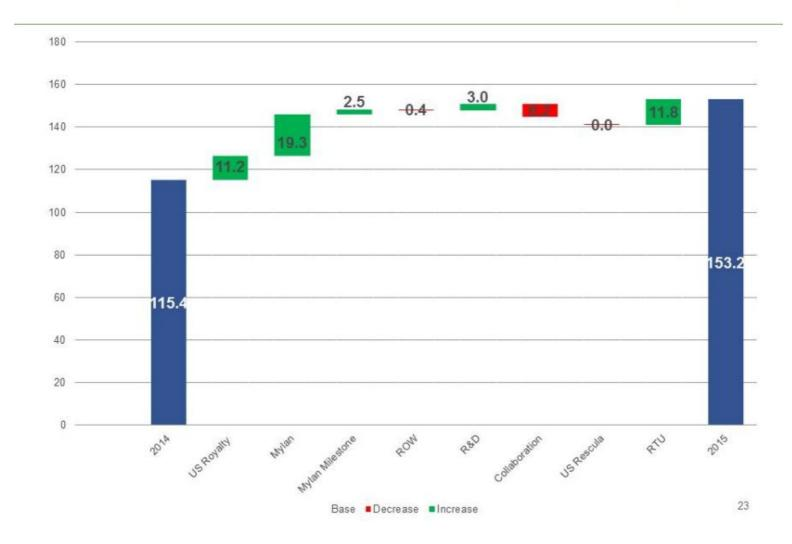
Q4 Total Revenues





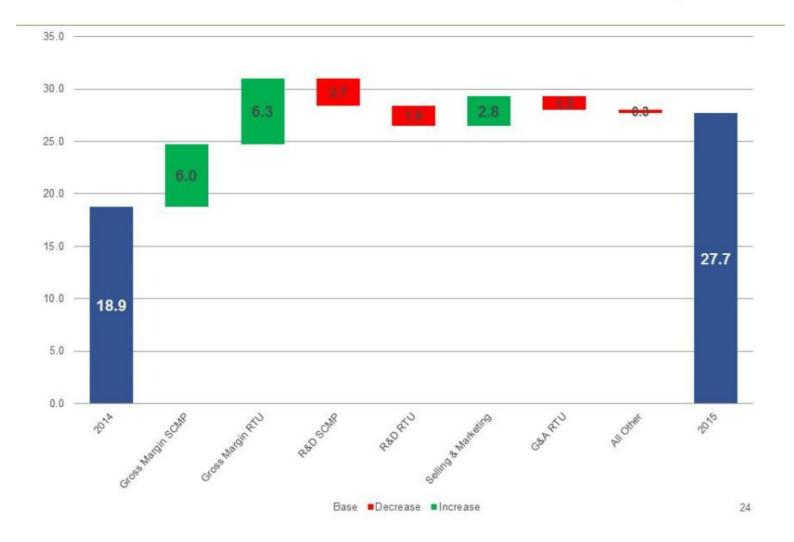
FY Total Revenues





Q4 Adjusted EBITDA





FY Adjusted EBITDA







Item	As of 12/31/15	Change	As of 12/31/14
Cash, Cash Equivalents, Restricted Cash and Investments	\$163.5M	\$53.5M	\$110.0M

Total Debt	Net Debt	
As of 12/31/15	As of 12/31/15	
\$252.4M	\$104.1M	

Reaffirming 2016 Guidance



Total revenue: \$195.0 million to \$205.0 million

Adjusted net income: \$45.0 million to \$50.0 million

Adjusted EPS: \$0.97 to \$1.07

Adjusted EBITDA: \$100.0 million to \$105.0 million

 Guidance excludes amortization of acquired intangibles of approximately \$17.6 million and amortization of the remaining inventory step-up costs of approximately \$8.9 million.

Closing Remarks

Peter Greenleaf, Chairman and CEO

28

2016 Areas of Focus



- 1. Deliver outstanding financial performance: top and bottom-line growth
- 2. Advance pipeline programs
- Evaluate additional opportunities for accelerated /sustainable mid-to- longterm growth