# Decision-Analytic Model to Project the Benefit of Terlipressin Treatment Among Patients With Alcohol-Related Cirrhosis and HRS

Khalid Mumtaz<sup>1</sup>, Nikolaos T. Pyrsopoulos<sup>2</sup>, Thomas Leventhal<sup>3</sup>, Nyingi Kemmer<sup>4</sup>, K. Gautham Reddy<sup>5</sup>, Xingyue Huang<sup>6</sup>, Khurram Jamil<sup>6</sup>

<sup>1</sup> The Ohio State University, Wexner Medical Center, Columbus, OH, USA; <sup>2</sup> Rutgers University, New Jersey Medical School, Newark, NJ, USA; <sup>3</sup> University of Minnesota, Minneapolis, MN, USA; <sup>4</sup> Tampa General Hospital, Tampa, FL, USA; <sup>5</sup> University of Chicago Medical Center, Chicago, IL, USA; <sup>6</sup> Mallinckrodt Pharmaceuticals, Bridgewater, NJ, USA



Khalid Mumtaz, MBBS, MSc

- Dr. Mumtaz is an Associate Professor of Medicine in the Division of Gastroenterology, Hepatology, and Nutrition at The Ohio State University (OSU), Columbus, Ohio
- He is a clinical expert in liver diseases, including hepatitis, cirrhosis, and transplantation
- He is the Director of Research, and Co-Director of the Live Liver Donor Program at OSU
- Dr. Mumtaz is also a member of the Ethics Committee of AASLD





### **Disclosures**

#### Khalid Mumtaz, MBBS, MSc

Speaker Bureau for Mallinckrodt Pharmaceuticals



### **Background**

- Alcohol-related liver disease is a major cause of liver cirrhosis and has recently emerged
  as the most common indication for liver transplantation<sup>1,2</sup>
- HRS-AKI—a rapidly progressive renal failure—is a fatal complication of decompensated cirrhosis with ascites<sup>3</sup>
- Terlipressin—in combination with albumin—is the first and only US FDA-approved pharmacological therapy to improve kidney function in adult patients with HRS-AKI<sup>4</sup>
  - Per the FDA label, patients with SCr > 5 mg/dL are unlikely to experience a clinical benefit, and those with ACLF Grade 3 are at an increased risk of respiratory failure<sup>4</sup>
- Premier Healthcare Database (PHD) was used to develop decision analysis model to assess the efficacy of Terlipressin in HRS-AKI in US healthcare system
- Based on PHD, the annualized estimate of HRS-AKI cases in 2021 were over 60,000<sup>5</sup>
  - Approx. 60% of HRS-AKI cases were reported in alcohol-related cirrhosis<sup>5</sup>

ACLF, acute-on-chronic liver failure; FDA, Food and Drug Administration; HRS-AKI, hepatorenal syndrome-acute kidney injury; SCr, serum creatinine; US, United States.

Janicko M et al. Biomedical papers, 2014;159(4):661–665.
 Lee P et al. JAMA Intern Med. 2019;179(3):340–348.
 Wong F et al. N Engl J Med. 2021;384(9):818–828.
 TERLIVAZ® (Terlipressin). Full Prescribing Information. Mallinckrodt Pharmaceuticals; 2022.
 Wong RJ et al. American College of Gastroenterology Annual Meeting, Charlotte, NC, Oct 23–26, 2022.



## **Study Aim**

 To assess the benefits of terlipressin therapy for adult patients with HRS-AKI and alcohol-related liver cirrhosis from the US hospital system perspective



#### **Methods**

- A decision-analytic approach was used to create a model to estimate the effect of terlipressin on patients with HRS-AKI and alcohol-related cirrhosis from the US hospital system perspective
- The US annual projection for prevalence of HRS-AKI cases was derived from the Premier Healthcare Database among hospitalized patients
- Model inputs for treatment efficacy (i.e., HRS reversal) of terlipressin versus placebo were based on data from the CONFIRM RCT (NCT02770716)<sup>1</sup>
- Model inputs of the effect of HRS reversal on the likelihood of RRT, TFS, and duration of ICU stay were based on pooled data from 3 North American RCTs (CONFIRM [NCT02770716]<sup>1</sup>, REVERSE [NCT01143246]<sup>2</sup>, and OT-0401 [NCT00089570]<sup>3</sup>)

HRS-AKI, hepatorenal syndrome-acute kidney injury; ICU, intensive care unit; RRT, renal replacement therapy; RCT, randomized controlled trial; TFS, transplant-free survival; US, United States.

1. Wong F et al. N Engl J Med. 2021;384(9):818-828. 2. Boyer TD et al. Gastroenterology. 2016;150(7):1579-589.

3. Sanyal AJ et al. Gastroenterology. 2008;134(5):1360-1368.



## **Model Assumptions and Projections**

- Assumption: 80% of patients with HRS-AKI and alcohol-related cirrhosis would meet the US FDA label criteria for terlipressin use (i.e., SCr < 5 mg/dL and ACLF grade 0–2)</li>
- Model projections for the outcomes:
  - Higher HRS reversal rate
  - Reduction in ICU stay
  - Reduction in the need for RRT
  - Increase in transplant-free survival (TFS)



#### Model Population: HRS-AKI and Alcohol-Related Cirrhosis

HRS-AKI per year in the US

(based on the Premier Healthcare Database)<sup>1</sup>

~50,000 cases

Patients with HRS-AKI and alcohol-related cirrhosis eligible for terlipressin treatment per year

60% of HRS-AKI cases are associated with alcohol-related cirrhosis

(based on RWE data)<sup>2</sup>

~30,000 cases

80% of cases meet the US FDA label criteria (i.e., SCr < 5 mg/dL, and ACLF grade 0–2) (based on CONFIRM data)

~24,000 cases

ACLF, acute-on-chronic liver failure; FDA, Food and Drug Administration; HRS-AKI, hepatorenal syndrome-acute kidney injury; RWE, real-world evidence; SCr, serum creatinine; US, United States.

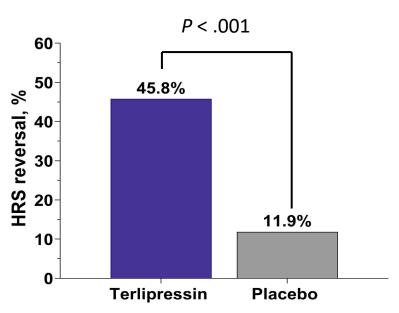
- 1. Wong RJ et al. American College of Gastroenterology Annual Meeting, Charlotte, NC, Oct 23–26, 2022.
- 2. Jamil K et al. Curr Ther Res Clin Exp. 2022;96:100663.



### **HRS Reversal Rate in CONFIRM**

- HRS reversal was defined as at least 1 SCr value ≤ 1.5 mg/dL while on treatment (on treatment was defined as up to 24 hours after the final dose of study drug) by Day 14 or discharge
- Efficacy (i.e., HRS reversal) was evaluated among patients with alcohol-related cirrhosis,
   SCr < 5 mg/dL, and ACLF grade 0–2 from the CONFIRM study</li>





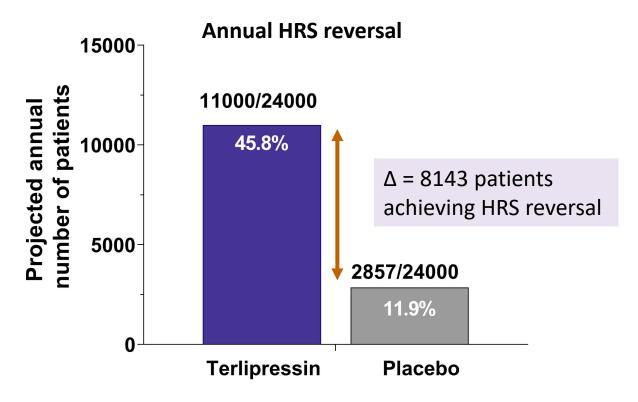
ACLF, acute-on-chronic liver failure; HRS, hepatorenal syndrome; SCr, serum creatinine.

**1.** Sanyal AJ et al. *Gastroenterology*. 2008;134(5):1360–1368. **2.** Boyer TD et al. *Gastroenterology*. 2016;150(7):1579–1589.

**3.** Wong F et al. *N Engl J Med*. 2021;384(9):818–828.



# Model Projections for HRS Reversal in the PHD<sup>a</sup>



<sup>&</sup>lt;sup>a</sup> For patients with alcohol-related cirrhosis, SCr < 5 mg/dL, and ACLF grade 0-2.

ACLF, acute-on-chronic liver failure; HRS, hepatorenal syndrome; SCr, serum creatinine.

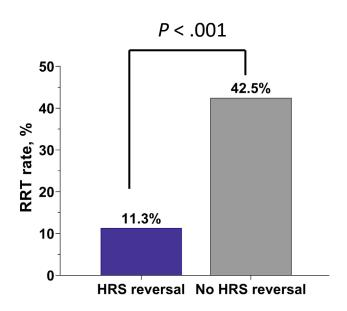
1. Sanyal AJ et al. Gastroenterology. 2008;134(5):1360-1368. 2. Boyer TD et al. Gastroenterology. 2016;150(7):1579-1589.

3. Wong F et al. N Engl J Med. 2021;384(9):818-828.

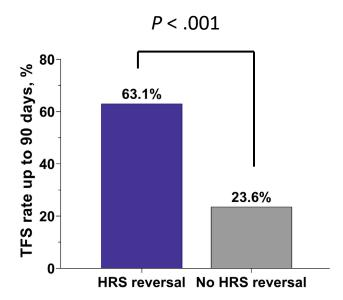


# Impact of HRS Reversal on RRT, TFS, and ICU Stay in the Pooled Trials

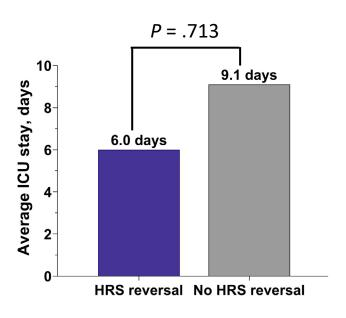
RRT rate<sup>a</sup>



TFS rate up to 90 days<sup>a</sup>







<sup>&</sup>lt;sup>a</sup> RRT and TFS effect estimates are based on the pooled data from OT-0401<sup>1</sup>, REVERSE<sup>2</sup>, and CONFIRM<sup>3</sup> for the overall population.

HRS, hepatorenal syndrome; ICU, intensive care unit; RRT, renal replacement therapy; TFS, transplant-free survival.

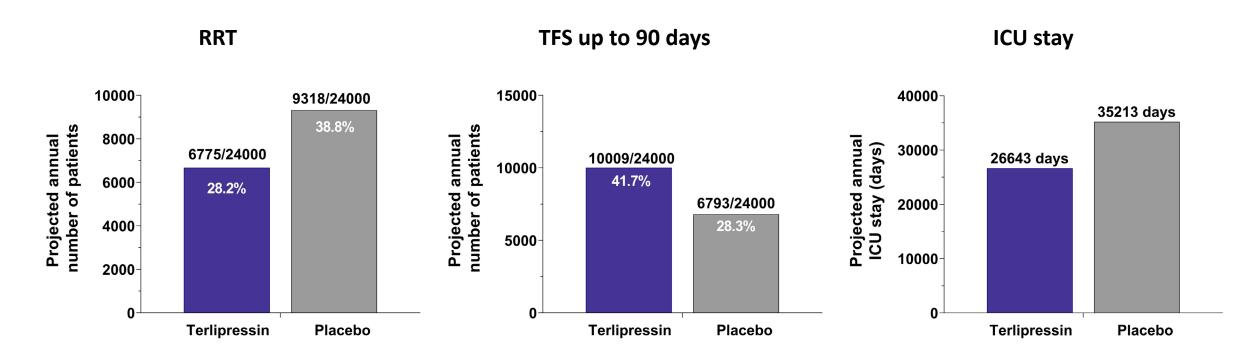
1. Sanyal AJ et al. Gastroenterology. 2008;134(5):1360–1368. 2. Boyer TD et al. Gastroenterology. 2016;150(7):1579–1589.

**3.** Wong F et al. *N Engl J Med*. 2021;384(9):818–828.



<sup>&</sup>lt;sup>b</sup> ICU stay duration estimates are based on data from the CONFIRM study only for the overall population.

# Model Projections for impact of HRS reversal on RRT, TFS, and ICU Stay in the PHD<sup>a</sup>



ACLF, acute-on-chronic liver failure; ICU, intensive care unit; RRT, renal replacement therapy; SCr, serum creatinine; TFS, transplant-free survival.



<sup>&</sup>lt;sup>a</sup> For patients with alcohol-related cirrhosis, SCr < 5 mg/dL, and ACLF grade 0-2.

### Limitations

- Several assumptions were used in the analysis, including the proportion of patients with HRS-AKI and alcohol-related cirrhosis
- This analysis relied on efficacy data from the CONFIRM<sup>1</sup> RCT (for patients with alcohol-related cirrhosis), and the impact of HRS reversal on RRT, TFS and ICU stay based on data from the pooled analyses from 3 RCTs (ie, CONFIRM<sup>1</sup>, REVERSE<sup>2</sup>, and OT-0401<sup>3</sup>)
- However, data from RCTs may not be generalizable to real-world clinical practice in different hospitals in the US healthcare system
- Not all variables of the pooled trial population were available from the Premier Healthcare Database

AKI, acute kidney injury; HRS, hepatorenal syndrome; ICU, intensive care unit; RCT, randomized control trial; RRT, renal replacement therapy; TFS, transplant-free survival; US, United States.

1. Wong F et al. N Engl J Med. 2021;384(9):818-828. 2. Boyer TD et al. Gastroenterology. 2016;150(7):1579-589.

3. Sanyal AJ et al. Gastroenterology. 2008;134(5):1360-1368.



# **Key Takeaways**

The terlipressin trial results-based model projected on to the Premier Healthcare Database showed substantial improvements in pivotal clinical outcomes, including:

- Increased HRS reversal rates
- Increased rate of TFS (up to 90 days)
- Decreased need for RRT
- Reduced duration of ICU stay

- The expected benefits from terlipressin therapy may improve clinical outcomes in patients with alcohol-related cirrhosis and HRS-AKI in the US healthcare system
- Potentially, this improvement may translate into a decrease in the cost of care

AKI, acute kidney injury; HRS, hepatorenal syndrome; ICU, intensive care unit; RRT, renal replacement therapy; TFS, transplant-free survival; US, United States.



# **Acknowledgments**

 Medical writing and editorial support, conducted in accordance with GPP 2022 and ICMJE guidelines, were provided by Julia Grigorieva, PhD, of Oxford PharmaGenesis Inc., Newtown, PA, USA, and were funded by Mallinckrodt Pharmaceuticals





**ASLD** Nov. 10-14, 2023 Stronger The Liver Together Meeting®

# Backup slides

### **Demographics and Baseline Characteristics**

**Table 1**. Demographics and baseline characteristics for patients with HRS-AKI and alcohol-related cirrhosis with ACLF grade 0–2 and SCr < 5 mg/dL in the CONFIRM¹ study

Parameter at baseline	Terlipressin (n = 89)	Placebo (n = 48)	<i>P</i> values <sup>a</sup>
Age (years)	53.5 ± 10.23	49.5 ± 10.10	.022
Male sex (n, %)	61 (68.5)	35 (72.9)	.593
SCr (mg/dL)	$3.2 \pm 0.68$	3.3 ± 0.76	.528
MELD score	31.4 (6.39)	32.0 (5.97)	.364
MAP (mm Hg)	78.4 ± 12.01	77.9 ± 9.88	.977
Child-Pugh score (n, %)			.563
Class A [5-6]	2 (2.2)	2 (4.2)	
Class B [7-9]	31 (34.8)	17 (35.4)	
Class C [10-15]	54 (60.7)	26 (54.2)	
Bilirubin (mg/dL)	10.7 ± 11.85	15.0 ± 14.11	.081
BUN (mg/dL)	58.6 ± 25.47	59.9 ± 30.01	.950
Prior albumin use (n, %)	89 (100.0)	47 (97.9)	.350
Amount of prior albumin (g)	310.2 ± 161.24	378.5 ± 344.74	.364
Prior steroid use (n, %)	11 (12.36%)	5 (10.42%)	.736
Concomitant steroid use (n, %)	5 (5.62%)	3 (6.25%)	1.000

Data are presented as the mean ± SD unless otherwise noted.

ACLF, acute-on-chronic liver failure; BUN, blood urea nitrogen; HRS-AKI, hepatorenal syndrome-acute kidney injury; MAP, mean arterial pressure; MELD, Model for End-stage Liver Disease; SCr, serum creatinine.

1. Wong F et al. N Engl J Med. 2021;384(9):818-828.



<sup>&</sup>lt;sup>a</sup> P values are calculated using Chi-square or Fisher's exact tests.